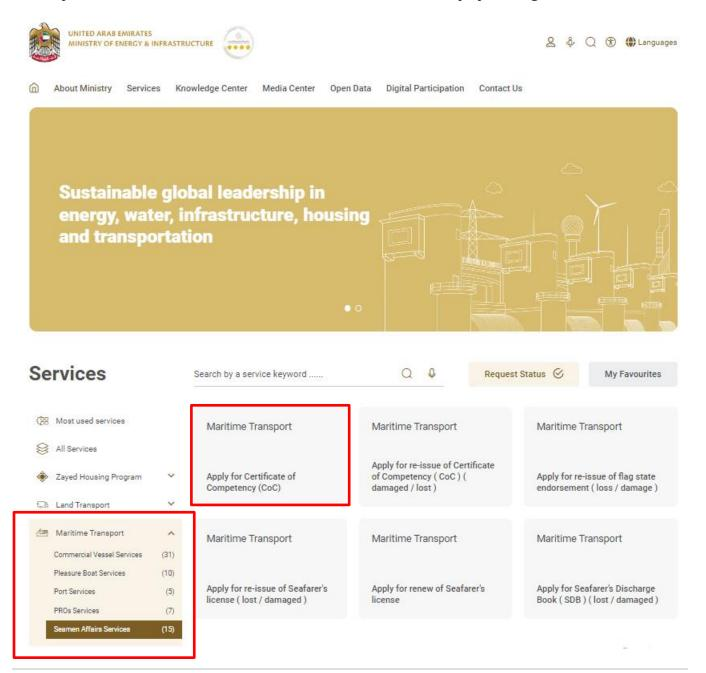
User Manual

Apply for Certificate of Competency (CoC)

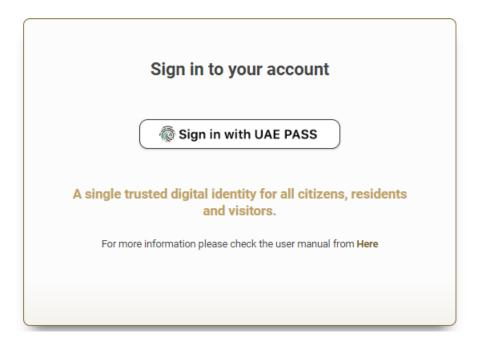
V 1.0

2024

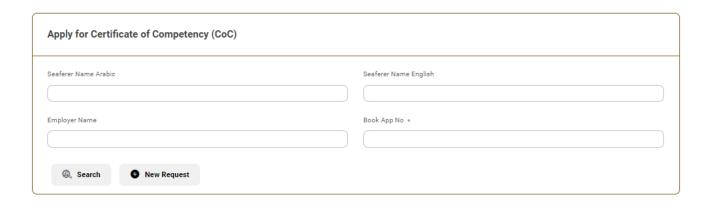
- 1. Open MOEI website: https://www.moei.gov.ae
- From the home page, go to Services Directory, choose the category "Maritime
 Transportation". Then select the Sub category "Pleasure boat services", then choice the
 service you need.
- you can view the service Info or start the service immediately by clicking on Start Button

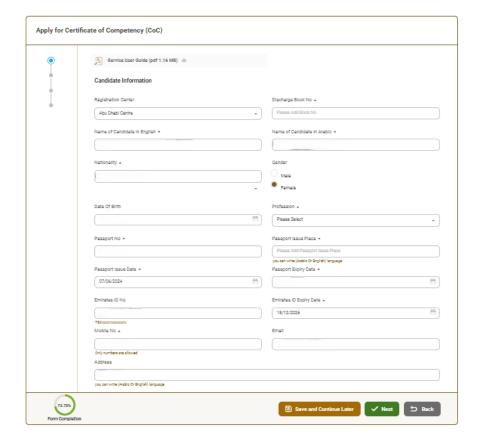


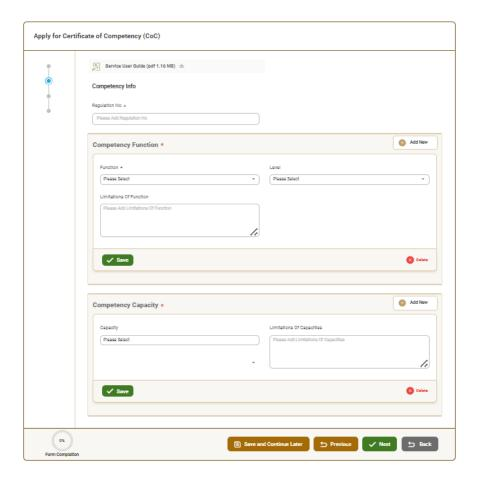
3. Then it will redirect you to the Login page, you can login by using UAE PASS.

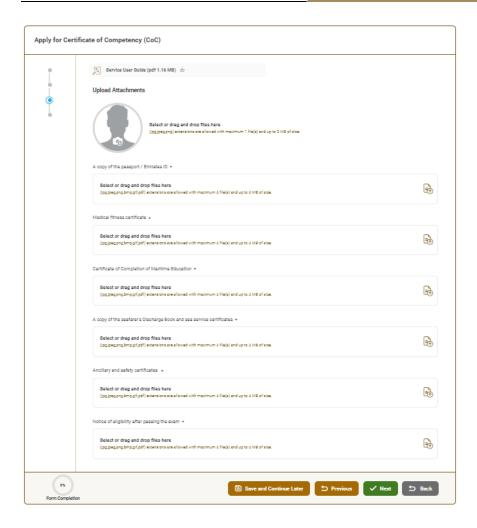


4. Fill the application Information.

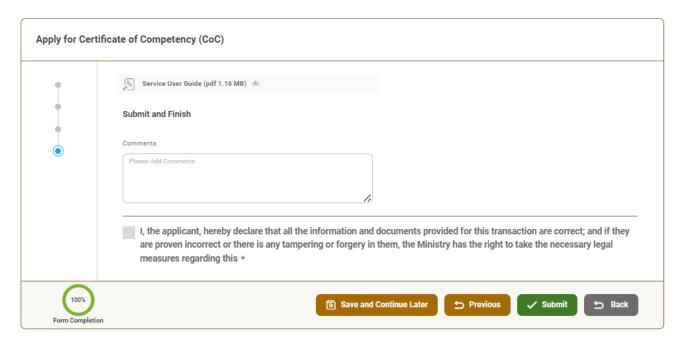









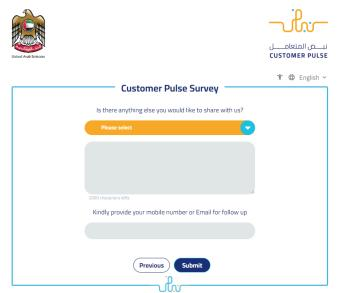
5. Submit the request by click on "Submit".



6. Fill the satisfaction survey about the eService, when the following pop-up shows up:







- 7. After the application is approved by the ministry, you will receive the Certificate automatically via email. However, you can also view and download the certificate from the end user dashboard through Request Status boxes Or My Application:
 - a. Click on the My Application as shown in the image below



b. for searching/filtering the requests based on Reference Number/RequestDate/Service Name/Request Status:

